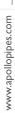




APOLLO PIPES LTD.

Q3FY23 EARNINGS PRESENTATION
JANUARY, 2023





Safe harbour

Except for the historical information contained herein, statements in this presentation and the subsequent discussions, which include words or phrases such as "will", "aim", "will likely result", "would", "believe", "may", "expect", "will continue", "anticipate", "estimate", "intend", "plan", "contemplate", seek to", "future", "objective", "goal", "likely", "project", "should", "potential", "will pursue", and similar expressions of such expressions may constitute " forward- looking statements". These forward looking statements involve a number of risks, uncertainties and other factors that could cause actual results to differ materially from those suggested by the forward-looking statements. These risks and uncertainties include, but are not limited to our ability to successfully implement our strategy, our growth and expansion plans, obtain regulatory approvals, our provisioning policies, technological changes, investment and business income, cash flow projections, our exposure to market risks as well as other risks. The Company does not undertake any obligation to update forward-looking statements to reflect events or circumstances after the date thereof.






Table of Content



Apollo Pipes Overview





Growth Levers



Macro-Growth Drivers



Future Outlook



5 Year Financial Highlights



Q3FY23 Highlights





Apollo Pipes at a Glance



Among the Top 10 leading PVC pipe manufactures in India



131,200 MTPA
Capacity



Manufacturing Plants



600+ Channel Partners



1500+ SKU's



13% 5-year Sales Volume CAGR



27%5-year Revenue CAGR



26% 5-year Net Profit CAGR



Q3FY23 AT A GLANCE



18,011 MT

Sales Volume

44% YoY increase 16% QoQ increase



Rs. 4.9 Cr

57% YoY decrease Vs loss of Rs 4.8 Cr in Q2FY23



Rs. 236.7 Cr.

Revenue

24% YoY increase 14% QoQ increase



Rs. 16.1 Cr.

26% YoY decrease 545% QoQ increase



6.8% EBITDA Margin

454bps YoY decrease 559bps QoQ increase



Rs. 12.3Cr.

Cash Profit

32% YoY decrease 452% QoQ increase



10.4%

HIFY23 ROCE FY22 was 16.5% **7.4%**HIFY23 **ROE**FY22 was 13.2%



Apollo Pipes at a Glance



Agriculture Segment

- Casing pipes
- •Drip irrigation &
- •Sprinkler system
- •Bore well pipes



Water Management Segment

- •Hot & cold potable water distribution & transportation
- •Residential, commercial installations



Construction Segment

Sanitation & Sewage pipesPlumbing Pipes



Oil & Gas Segment

•Conveying edible oils and chemicals & corrosive fluids



Telecom Ducting

APOLLO PIPES - KEY FOCUS AREA





Product Portfolio

Diversified Basket of 1,500+ Products

uPVC Piping System



uPVC Pipes & Fittings uPVC Column Pipes SWR Drainage Pipes uPVC Pressure Pipes Well Casing Pipes Underground Drainage Pipes

PPR-C PLUMBING SYSTEM

PPR-C Pipes & Fittings

CPVC PIPING SYSTEM

CPVC Pipes & Fittings

HDPE PIPING



HDPE Pipes & Sprinkler System

BATH FITTINGS



Faucets | Hand And Head Showers | Health Faucets Cistern |
Seat Covers | Allied Products | Bathroom Accessories

SOLVENT CEMENT



Solvent Cement

WATER TANKS



Water Tanks



Product Portfolio

Commercial PVC pipe manufacturing operations Established 3600 MTPA in Sikanderabad, U.P.

2000

Started manufacturing UPVC Plumbing Pipes fittings with 180 MTPA capacity

- Commenced CPVC Pipes & fittings using Kemone, France
- Started manufacturing UPVC agri and SWR fittings

2013-15

Largest plastic piping solution company

Installed capacity of molding division enhanced to 2,700 MTPA

2017

Concluded promoter infusion of Rs. 142 crore through issuance of Equity Shares and fully convertible warrants on Preferential hasis

2019

Commissioned the Raipur plant to tap Central and Eastern India markets

2021-22

2005-10

- Started manufacturing HDPE pipes
- Setup new plant at Dadri-UP of capacity 21000
- 1st Company to start manufacturing of patented uPVC column pipes in North India

2016

- First in North India to install 900kg/hr PVC extension line
- Expanded capacity by 10.000 MTPA
- Took total available capacity to 50,000 MTPA

2018

- Purchased a land with building in Noida to develop Apollo Pipes Corporate office
- Introduced a brand new product range of faucets, taps, showers and accessories

2020-21

- Concluded the strategic acquisition of Kisan Mouldings' manufacturing unit in Bengaluru
- Successful listing of
- Company's shares on NSE Started Manufacturing Water tank, Solvent, Bath Fittings and faucets

2022-23

- PPR-C plumbing product range introduced
- Capacity enhanced to 131,200 MTPA

Robust 5-year CAGR

www.apollopipes.com

(FY17 - FY22)

Growth in Sales Volume

Growth in EBITDA Growth in PAT







Our Environment, Social, Governance and Safety Policy

Cost Savings and Energy conservation are one of the key focus areas for Apollo Pipes

- Installed rooftop solar plant at Dadri for optimum utilisation of energy
- · Evaluating opportunities to install rooftop solar plants at Ahmedabad and Bengaluru in the near future
- Organized various awareness programmes for Shop-floor manpower to ensure optimum utilization of energy across plants
- Complete in-house set-up for re-use of Polymer Waste ensuring nil environmental pollution

Social Welfare of the Society

- Funds and efforts towards Education and Welfare of orphaned and abandoned children and Health Care of the unprivileged
- Associated with Bharat Lok Shiksha Parishad ("BLSP") and FCS Foundation to include scholarship programme
 for meritorious students who are socially backward and under-privileged
- Effective safety policy and regular safety audits conducted regularly RO and water softening plant facilitating safe consumption of water Regular workshops & training for machine operations / handling & safety
- Mechanized Finished Goods movement Usage of masks and safety gears for plant personnel

Highest standards of corporate governance practices

 Maintains high levels of transparency, accountability in all its interactions with its stakeholders including shareholders, employees, lenders and the government







Key Business Strength

Expanding footprint in India





Catering to multiple sectors – Agriculture, Water Management, Infrastructure

Proven expertise in complex projects







Strong and highly experienced Management Team

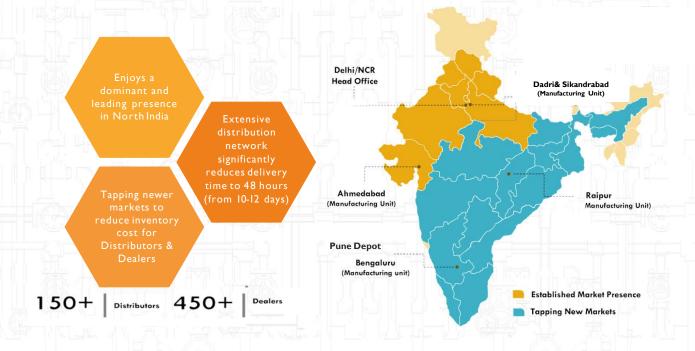
Multiple and efficient product offerings
- 1,500+ products



Advanced equipment & technology - cost efficient processes



Strengthening distribution network across India to Augment presence and improve market penetration





Diversified Product Portfolio with total offerings at 1,500+, Aiming to achieve 2,500+ products to the basket

- Range of products manufactured at the technologically-advanced manufacturing facility at Dadri & Sikandrabad at U.P., Ahmedabad at Gujarat, Tumkur (Banglore) at Karnataka and Raipur at Chattisgarh.
- Successfully added Water Storage Tanks to our product Portfolio
- Launched 'Plastic Faucets, Taps and Showers' in the domestic market to drive higher brand visibility through New Products





















Capacity Expansion to aid long-term growth plan



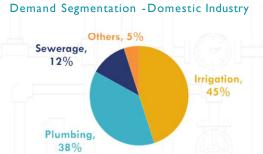




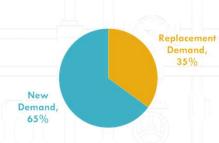
PVC Pipe Industry

The Indian PVC pipes and fittings market expected to register 15% CAGR during FY22 - FY26

- The domestic plastic pipes industry size at ~ ₹ 340Bn
- Organized players account for ~60% market share
- · Key features of plastic pipes against other pipes
 - Lightweight
 - Ease of transportation
 - Longer life span
- Key growth drivers:
 - Government's push for cleanliness and sanitation to boost water management sector
 - Increased Building of affordable houses and growing housing demand
 - Requirement for infrastructure for irrigation and water supplies











At the Forefront of multiple sector trends

Urban Infrastructure & Construction



- Infrastructure push plumbing and distribution requirements
- Water Management, Waste Management, Water Drainage & Sewerage System
- 'Housing for All' scheme and 'Smart Cities' scheme to drive demand
- Gol targeted construction of 20M and 40M houses in urban and rural areas, by 2022
 - One unit in the urban area nearly consumes 200 kg of PVC products
 - > Rural house consumes ~75kg

Water Management



- Rehabilitation of aging pipelines and installation of new pipes in transportation of liquids offers a significant opportunity
- Government focus on providing clean water, clean cities with well-organized plans for sewage removal and efficient transport facilities
- National Rural Drinking Water Mission (NRDWM) to create a safe drinking water program

Agriculture Focus



- Improving irrigation schemes for farmers
- Water Table Depletion increase in bore well activities leading to higher demand of larger diameter pipes
- Increase in land under irrigation for food production
- Increasing agriculture focus will have better demand for irrigation and thus demand for PVC pipes





Focus Areas for FY22-23



Strengthen foothold in existing markets of North, West and Southern India



Undertake a phase-wise capacity expansion at the existing facilities over the next few quarters



Register solid growth in sales – targeting revenue growth of around 25%+



Penetrate and establish footprint into neighboring markets in Central and Eastern India

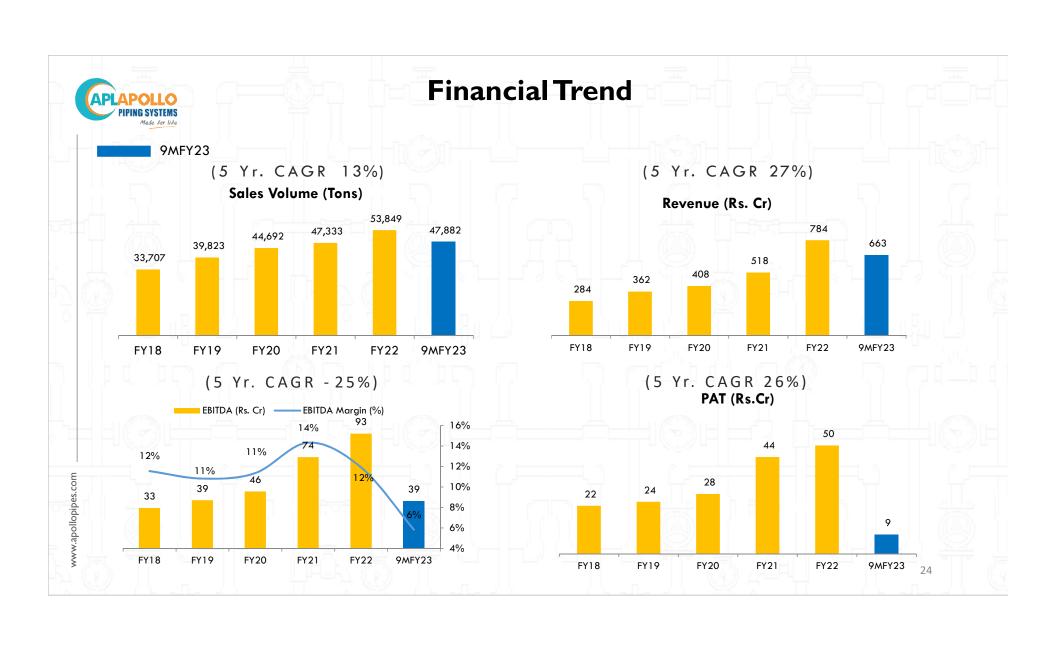


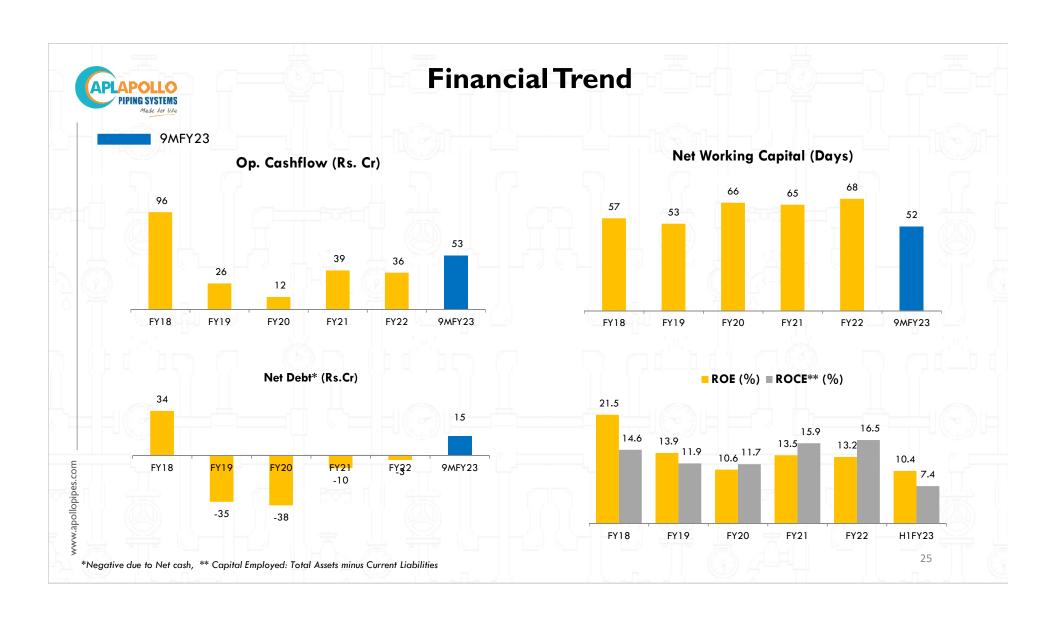
Improve
utilization at the
existing
manufacturing
plants at all
facilities

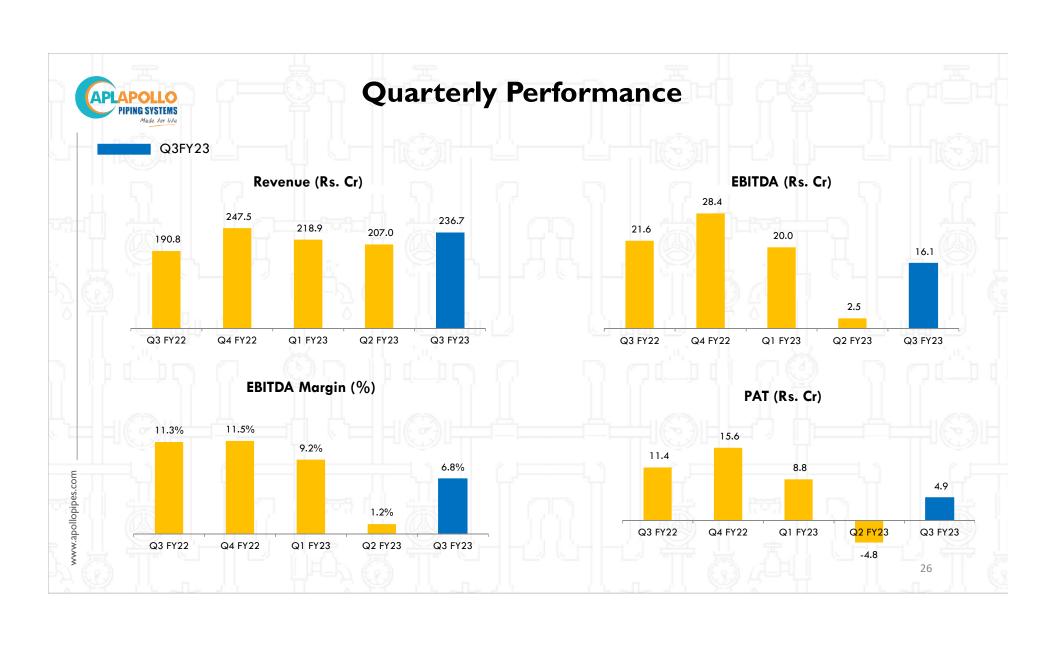


Undertake
various brand
building
exercises and
establish
stronger brand
recall in the
established
markets of
North, West
and Southern
India











Profit & Loss Statement

Particulars (Rs. crore)	Q3FY23	Q2 FY23	Q3FY22	Y-o-Y Shift	Q-o-Q Shift	9MFY23	9MFY22	Y-o-Y Shift
Total Income From Operations (Net)	236.7	207.0	190.8	24%	14%	662.6	536.6	23%
Total Expenditure	220.6	204.5	169.2	30%	8%	624.0	471.6	32%
Raw Material expenses	179.4	166.8	139.3	29%	8%	511.8	390.5	31%
Employee benefits expense	14.0	13.3	11.1	26%	5%	39.3	29.9	32%
Other expenses	27.1	24.4	18.8	44%	11%	72.8	51.3	42%
EBITDA	16.1	2.5	21.6	-26%	545%	38.6	65.0	-41%
EBITDA margin (%)	6.8%	1.2%	11.3%	-454 BPS	559 BPS	5.8%	12.1%	-629 BPS
Other Income	0.0	0.4	1.2	-98%	-94%	1.2	2.7	-54%
Finance Costs	2.1	2.2	0.8	173%	-5%	6.4	2.5	153%
Depreciation and Amortization	7.4	7.0	6.7	12%	6%	20.8	18.6	12%
PBT	6.6	-6.3	15.4	-57%	NM	12.6	46.6	-73%
Tax expense	1.7	-1.5	4.0	-57%	NM	3.7	12.5	-70%
PAT	4.9	-4.8	11.4	-57%	NM	8.9	34.2	-74%
PAT margin (%)	2.1%	-2.3%	6.0%	-390 BPS	NM	1.3%	6.4%	-503 BPS
EPS (Rs.)	1.2	-1.2	2.9	-57%	NM	2.3	8.7	-74%



Balance Sheet and Cash flow Statement

Balance Sheet - Assets (Rs Cr)	H1FY23	FY22
Cash & Bank Balance	1.5	42.0
Receivables	60.2	70.5
Inventories	167.0	131.6
Other current assets	55.3	40.8
Fixed assets (net)	257.5	227.2
Right to use Assets	9.1	9.2
Investments	40.1	4.1
Other Assets/goodwill/CWIP	13.6	18.3
Total Assets	604.2	543.9
Total Assets Balance Sheet - Liabilities (Rs Cr)	604.2 H1FY23	543.9 FY22
Balance Sheet - Liabilities (Rs Cr)	H1FY23	FY22
Balance Sheet - Liabilities (Rs Cr) Trade payables	H1FY23 70.7	FY22 55.0
Balance Sheet - Liabilities (Rs Cr) Trade payables Other current liabilities	H1FY23 70.7 41.9	FY22 55.0 41.9
Balance Sheet - Liabilities (Rs Cr) Trade payables Other current liabilities Debt	H1FY23 70.7 41.9 47.1	55.0 41.9 38.7
Balance Sheet - Liabilities (Rs Cr) Trade payables Other current liabilities Debt Others	70.7 41.9 47.1 5.1	55.0 41.9 38.7

Cash Flow Statement (Rs Cr)	H1FY23	FY22
EBITDA	23.3	93.4
Changes in Accounts receivables	10.3	-7.8
Changes in Inventory	-35.3	-53.4
Other WC changes	10.6	19.5
Others	-0.1	0.4
Tax	-11.1	-15.8
Operating cash flow	-2.4	36.3
Interest	-4.2	-4.4
Residual cash flow	-6.6	31.9
Fixed assets	-43.5	-40.5
Investments	1.2	2.3
Free cash flow	-48.9	-6.3
Dividend payments	0.0	0.0
Capital increase	0.0	0.0
Net change in cash flow	-48.9	-6.3
Net debt* beginning	-3.3	-9.6
Net debt* end	45.6	-3.3

^{*}Negative due to Net cash





Key Takeaways





Target to achieve 25%+ revenue growth CAGR over next three years

Available Capacity of 131,200 MTPA



Value-added product categories to provide impetus to volumes and profitability



distributor network to address demand across pan-India



Leveraging 'APL Apollo' brand reach and recall to drive higher growth in business



About Us



Apollo Pipes (BSE: 531761; NSE: APOLLOPIPE),

is among the top 10 leading piping solution providing Company in India. Headquartered in Delhi, the Company enjoys strong brand equity in the domestic markets. With more than 3 decades of experience in the Indian Pipe Market, Apollo Pipes holds a strong reputation for high quality products and a an extensive distribution network.

Equipped with state-of-the-art infrastructure, the Company operates large manufacturing facilities at Dadri – UP, Ahmedabad – Gujarat Tumkur – Karnataka, and Raipur- Chhattisgarh with a total capacity of 131,200 MTPA. The multiple and efficient product profile includes over 1,500 product varieties of cPVC, uPVC, and HDPE pipes, PVC taps, fittings, water storage tank and solvent of the highest quality. The products cater to an array of industrial applications such as Agriculture, Water Management, Construction, Infrastructure, and Telecom ducting segments. The Company's extensive distribution network spreads for about 600+ channel partners.







For further information, Please contact:

Ajay Kumar Jain

Apollo Pipes Ltd

Email: akjain@apollopipes.com





THANKYOU